Health Equity 101




WELCOME TODAY'S AGENDA

Review of objectives	
Heath Equity	
Social Risk Factors (SRF)	
Group discussion	
Debrief	
Preparing for next class	


O B J E C T I V E S



Explain how Social Drivers of Health (SDoH) become Social Risk Factors




Examine how SDoH and SRF impact health equity in your community



HEALTH EQUITY

Everyone has a fair and just opportunity to as health as possible.

The removal of obstacles to health including; poverty, discrimination, powerlessness, lack of access to fair pay, quality education, housing, safe environments, and healthcare (Bravemen, Arkin, Orleans, Proctor, & Plough, 2017)



SOICAL ECOLOGICAL MODEL

SOCIAL DRIVERS OF HEALTH

A key tool to identify and address the social and communal factors that may put people at risk.

SDoH are shaped by polices, distribution of power and resources, and impact communities at the upstream and downstream level.

(Alderwick & Gottlieb, 2019)



TODAY'S TOPIC

SOICAL RISK FACTORS

Social Risk Factors- include poverty, isolation, minority race/ethnicity, limited community resources that actively negative impact life expectancy, play an active role in a persons health, and account for significant gaps in a persons health and have a direct influence on health on an individual level (Alderwick & Gottlieb, 2019).

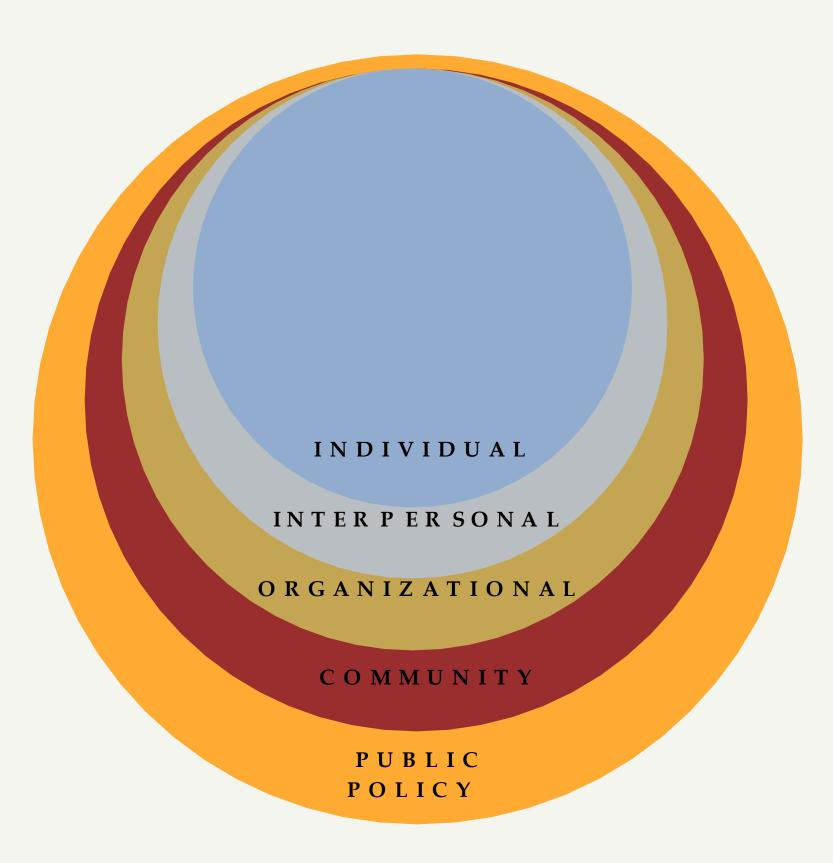
SOICAL DRIVER OF HELTH OR A SOCIAL RISK FACTOR

SDoH

- Redlining
- Income inequality
- Chronic disease
- Infrastructure
- Affect whole population

SRF

- No direct access to food/jobs in your neighborhood
- Lack of health insurance access
- Social isolation
- Direct impact on an individual



SOICAL ECOLOGICAL MODEL


SOCIAL RISK FACTORS

Can be used to identify and address SDoH and the individual factors that put someone's health at risk.

SRF's are specific adverse social conditions that can predict mortality at a similar rate as clinical risk factors.

(Alderwick & Gottlieb, 2019)

HOW SOCIAL DRIVERS OF HEALTH BECOME SOCIAL RISK FACTORS



SDOH

Chronic health conditions

SRF

- Health insurance access
- Medication access
- Unequal working conditions



Geography

- Eligibility
- Employment
- Status



Redlining

- Income
- Education
- Food stability

Fill in the Blank

?????

- ?
- ?
- ?

GROUP DISCUSSION

1- minute to write your answer down to each question individually

5 – minutes in your group to discuss your answers. What are the similarities and differences? Identify one person to report back for the group.

Question 1

How is the neighborhood you grew up in impacted by Social Drivers of Health, compared to the one you now live in?

Question 2

What are the hidden drivers of health, good or bad that impact your daily life?

Question 3

How do your Social Risk Factors differ from your Social Drivers of Health?


LET'S DEBRIEF

What did we learn?

Report what we learned in our groups

What can I clarify before we preview next weeks class session?


PREPARING FOR OUR NEXT CLASS



Activity 1

Spend 20 minutes using multiple modes of transportation (walking, biking, driving, etc.) to explore the south side of campus and identify how the infrastructure is influencing a person's health. How are SDoH and SRF influenced by the built environment?

Be prepared to map out what you see and discuss in class.



Activity 2

Spend 20 minutes using multiple modes of transportation (walking, biking, driving, etc.) to explore the north side of campus and identify community services that may influence a persons health. How are SDoH and SRF influenced by accessibility of services?

Be prepared to map out what you see and discuss in class.

References

Alderwick, H. & Gottlieb, L. (2019, June). Meanings and understandings: A social determinates of health lexicon for health care systems, 97. https://www.milbank.org/quarterly/articles/meanings-and-misunderstandings-a-social-determinants-of-health-lexicon-for-health-care-systems/

Bravemen, P., Arkin, E., Orleans, T., Proctor, D., & Plough A. (2017, May 1). What is health equity? https://www.rwjf.org/en/library/research/2017/05/what-is-health-equity-.html

